



LAUNDRY ON CAMPUS

AUXILIARY SERVICES



Master Laundry Connectâ Web Page

- A Master "LC" Page accessed by students includes all the features of the app
- Students can select their laundry room and bookmark it on their phone, PC, tablet, etc.
- No special software or download needed —use the app or the web page!

SCAN ME



Auxiliary Services



Master Laundry Connectâ Web Page

automatic laundry superior service solutions	LaundryConnect™	
LaundryConnect™ Live Laundry Room Monitoring Welcome WCSU students to your live, real time laundry room monitoring web page. Please choose from the list below to view your laundry room's current status:		
Centennial	Click here	
<u>Centennial</u> Fairfield	Click here	
Grasso 1	Click here	
Grasso 3	Click here	
Litchfield	Click here	
Newbury 2	Click here	
Newbury 3	Click here	
Newbury 4	Click here	
Newbury 5	Click here	
Pinney 1	Click here	
Pinney 2	Click here	
Pinney 3	Click here	
Pinney 4	Click here	
Pinney 5 Right "D"	Click here	
Pinney 5 Left "A"	Click here	
Pinney 6	Click here	
WESTERN CONNECTICUT STATE UNIVERSITY Celebrating 120 Years		
© 2015-2023 Automatic Laundry 45 Border Street, West Newton, MA 02465 Telephone: 1-617-969-4340 www.automaticlaundry.com		

SCAN ME



Auxiliary Services

The Power of LaundryConnect™

Te chnology Platform







"LaundryConnect" offers us the opportunity to be the quietest and most responsive service provider to our clients and customers, making us efficient, saving us time and money while creating a truly differentiated service experience."

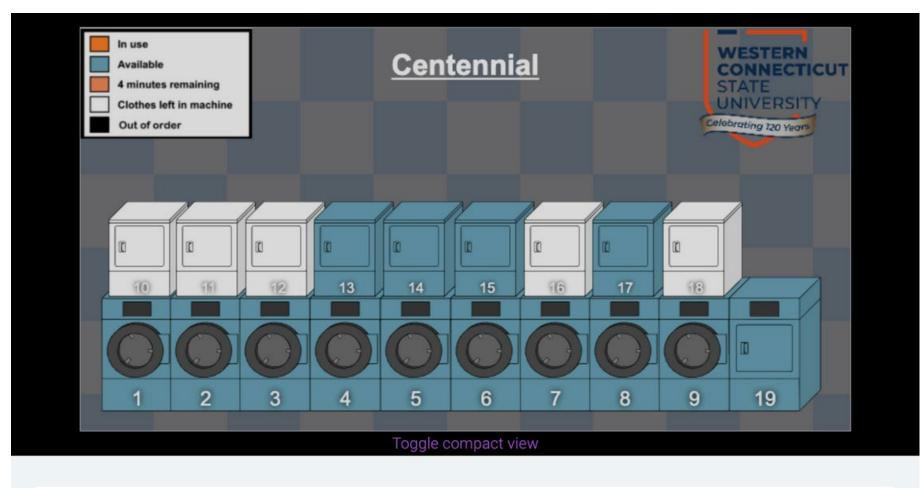
-Scott Scarpato, President

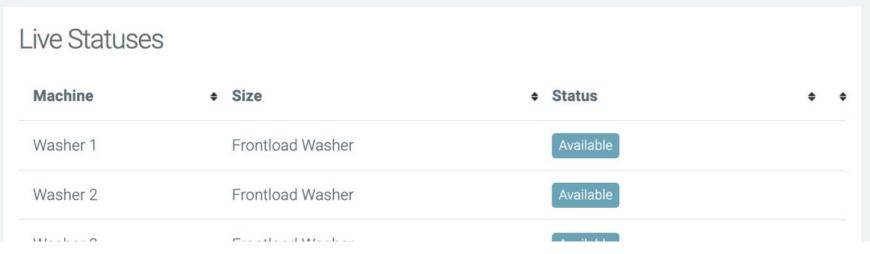
- LaundryConnect is the industry's most technologically advanced and accurate laundry machine monitoring system.
- Each washer and dryer is connected in real time 24/7, communicating with our exclusive servers that host on Amazon Web Services.
- LaundryConnect
 provides students and
 staff with real time
 laundry room status on
 campus.
- Is an Internet enabled 2
 way communication
 platform. Monitors all
 machine activity,
 providing up to date,
 reporting, service alerts
 and web based status.



Enhanced Student Experience

- Student's LaundryConnect web page will show availability of the washers and dryers in each laundry room in real time.
- Students can view the listing of machines, their current availability and time remaining.
- Students may opt to be e -mailed when their cycle is finished or when machines become available.
- The web site is viewable on any device that is connected to the Internet with a browser.
- Students can send us a service message or comment directly from the page.





How to do Laundry



automaticlaundry.com

Washing Instructions







Load clothes loosely into washer and close door firmly. If using a pod, insert pod into drum before loading clothes into washer.







Add 1/4 cup of @ detergent (keeping below max fill line in soap tray). Select cycle type and water temperature and press START.

Drying Instructions





Clean lint screen, load clothes, and close door firmly.

Do not dry rubberized materials.





Select cycle temperature and press START.



What to do if you see...

EFL	Error on Fill Water is not getting to machine, make sure water is turned on.
EDL	Error on Door Lock Remove obstruction from door and make sure door is closed properly/firmly.
EDO	Error on Door Remove obstruction from door and make sure door is closed properly/firmly.

In the unlikely event that the washer door does not unlock one minute after the cycle is complete, simply unplug the washer, leave it unplugged for five minutes, push the door inward and pull on handle.

Instruction Signs are placed in every laundry room clear sight for the students

-lam in ated and in

Auxiliary Services



Pod Usage



If students put them in the soap dispenser instead of the drum they will clog the soap dispenser

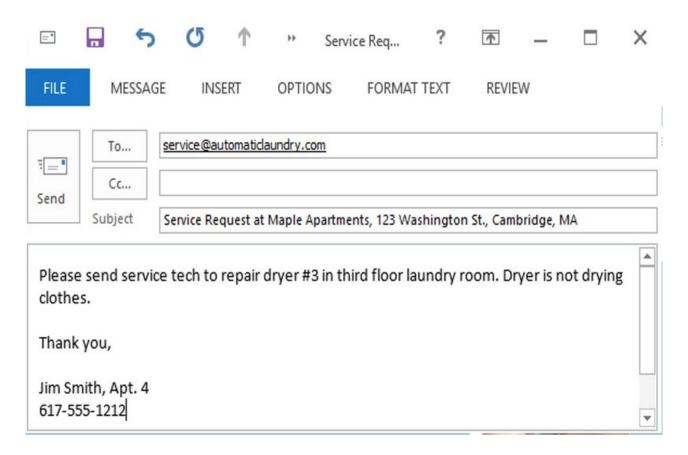
Requesting Service

Available 24/7

CALL AT (617)-969-4340

EMAIL AT service@automaticlaundry.com

ONLINE AT
www.automaticlaundry.com







THANK YOU

EVENT AND CONFERENCE MANAGEMENT